MASWSS0100



GaAs SP3T 2.5 V High Power Switch 0.1 - 3.0 GHz

Features

- Low Voltage Operation: 2.5V
- Low Harmonics: -70 dBc at +34 dBm & 1 GHz
- Low Insertion Loss: 0.5 dB at 1 GHz
- High Isolation: 20 dB at 2 GHz
- 0.5 micron GaAs PHEMT Process
- Supplied as Known Good Die

Description

M/A-COM's MASWSS0100 is a GaAs PHEMT MMIC single pole three throw (SP3T) high power switch die. The MASWSS0100 is ideally suited for applications where high power, low control voltage, low insertion loss, high isolation, small size and low cost are required.

Typical applications are for GSM, DCS and PCS handset systems that connect separate transmit and receive functions to a common antenna, as well as other handset and related applications. This part can be used in all systems operating up to 2.5 GHz requiring high power at low control voltage.

The MASWSS0100 is fabricated using a 0.5 micron gate length GaAs PHEMT process. The process features full passivation for performance and reliability.

Ordering Information¹

Part Number	Product Description		
MASWSS0100-DIE	Separated Die on Grip Ring ¹		

1. Die quantity varies.

1

Absolute Maximum Ratings ^{2,3}

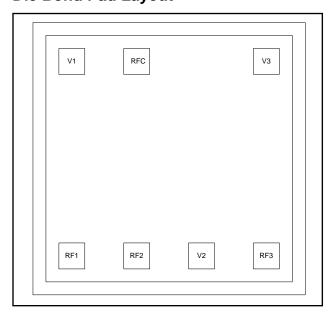
Parameter	Absolute Maximum		
Input Power	+38 dBm		
Voltage	± 8.5 volts		
Operating Temperature	-40°C to +85°C		
Storage Temperature	-65°C to +150°C		

2. Exceeding any one or combination of these limits may cause permanent damage to this device.

 M/A-COM does not recommend sustained operation near these survivability limits.

ADVANCED: Data Sheets contain information regarding a product M/A-COM Technology Solutions is considering for development. Performance is based on target specifications, simulated results, and/or prototype measurements. Commitment to develop is not guaranteed. PRELIMINARY: Data Sheets contain information regarding a product M/A-COM Technology Solutions has under development. Performance is based on engineering tests. Specifications are typical. Mechanical outline has been fixed. Engineering samples and/or test data may be available. Commitment to produce in volume is not guaranteed.

Die Bond Pad Layout



Pad Configuration

Pad Name	Description				
V1	Control 1				
RF1	RF Port 1				
RF2	RF Port 2				
V2	Control 2				
RF3	RF Port 3				
V3	Control 3				
RFC	Antenna/Common Port				

• North America Tel: 800.366.2266 / Fax: 978.366.2266

- Europe Tel: 44.1908.574.200 / Fax: 44.1908.574.300
- Asia/Pacific Tel: 81.44.844.8296 / Fax: 81.44.844.8298
 Visit www.macomtech.com for additional data sheets and product information.

M/A-COM Technology Solutions Inc. and its affiliates reserve the right to make changes to the product(s) or information contained herein without notice.

Rev. V2

MASWSS0100



GaAs SP3T 2.5 V High Power Switch 0.1 - 3.0 GHz

Rev. V2

Electrical Specifications: $T_A = 25^{\circ}C$, $V_C = 0 V / 2.5 V$, $Z_0 = 50 \Omega^4$

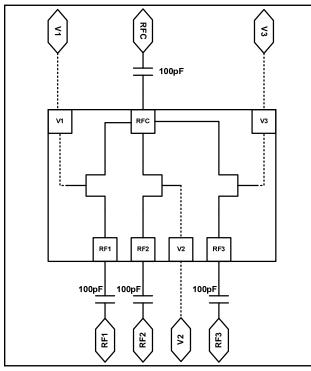
Parameter	Test Conditions	Units	Min.	Тур.	Max.
Insertion Loss ⁵	0.5 - 1.0 GHz 1.0 - 2.0 GHz	dB dB		0.5 0.6	0.65
Isolation	0.5 - 1.0 GHz 1.0 - 2.0 GHz	dB dB	23	25 20	_
Return Loss	0.5 - 2.5 GHz	dB	_	20	—
P.1dB	—	dBm	_	38	_
2 nd Harmonic	1.0 GHz, P _{IN} = +34 dBm	dBc	_	-80	_
3 rd Harmonic	1.0 GHz, P _{IN} = +34 dBm	dBc	_	-70	-65
Trise, Tfall	10% to 90% RF, 90% to 10% RF	nS		83	_
Ton, Toff	50% control to 90% RF 50% control to 10% RF	nS	_	94	_
Transients	In Band	mV	—	58	—
Control Current	2.5 V	μA	—	50	80

4. External DC blocking capacitors are required on all RF ports.

5. Insertion loss can be optimized by varying the DC blocking capacitor value, e.g. 1000 pF for 100 MHz - 1 GHz, 39 pF for 0.5 - 3 GHz.

Functional Diagram

2



Truth Table 6,7

V1	V2	V3	RFC– RF1	RFC- RF2	RFC - RF3
1	0	0	On	Off	Off
0	1	0	Off	On	Off
0	0	1	Off	Off	On

6. State 0 = -5 V to +2.5 V. State 1 = -2.5 V to +5 V.

 Differential voltage, V (state 1) - V (state 0), must be 2.5 V minimum.

Qualification

Qualified to M/A-COM specification REL-201, Process Flow –2.

Handling Procedures

Please observe the following precautions to avoid damage:

Static Sensitivity

Gallium Arsenide Integrated Circuits are sensitive to electrostatic discharge (ESD) and can be damaged by static electricity. Proper ESD control techniques should be used when handling these devices.

- North America Tel: 800.366.2266 / Fax: 978.366.2266
- Europe Tel: 44.1908.574.200 / Fax: 44.1908.574.300
- Asia/Pacific Tel: 81.44.844.8296 / Fax: 81.44.844.8298

and/or prototype measurements. Commitment to develop is not guaranteed. **PRELIMINARY:** Data Sheets contain information regarding a product WA-COM Technology Solutions has under development. Performance is based on engineering tests. Specifications are typical. Mechanical outline has been fixed. Engineering samples and/or test data may be available. Commitment to produce in volume is not guaranteed.

ADVANCED: Data Sheets contain information regarding a product M/A-COM Technology Solutions

is considering for development. Performance is based on target specifications, simulated results,

Visit www.macomtech.com for additional data sheets and product information. M/A-COM Technology Solutions Inc. and its affiliates reserve the right to make

M/A-COM Technology Solutions Inc. and its affiliates reserve the right to make changes to the product(s) or information contained herein without notice.

MASWSS0100

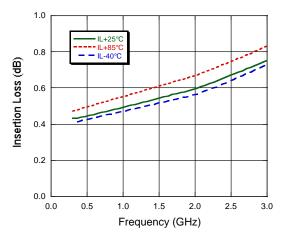
GaAs SP3T 2.5 V High Power Switch 0.1 - 3.0 GHz



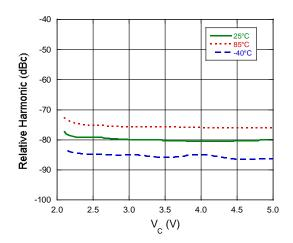
Rev. V2

Typical Performance Curves

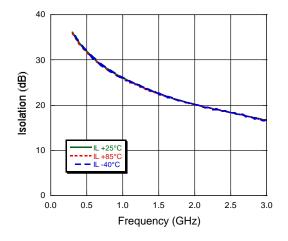
Insertion Loss vs. Frequency



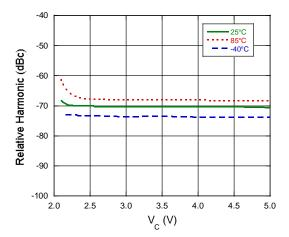
2nd Harmonic vs. Vc



Isolation vs. Frequency







3

- ADVANCED: Data Sheets contain information regarding a product M/A-COM Technology Solutions is considering for development. Performance is based on target specifications, simulated results, and/or prototype measurements. Commitment to develop is not guaranteed. **PRELIMINARY:** Data Sheets contain information regarding a product M/A-COM Technology Solutions has under development. Performance is based on engineering tests. Specifications are typical. Mechanical outline has been fixed. Engineering samples and/or test data may be available. Commitment to produce in volume is not guaranteed.
- North America Tel: 800.366.2266 / Fax: 978.366.2266
- Europe Tel: 44.1908.574.200 / Fax: 44.1908.574.300
- Asia/Pacific Tel: 81.44.844.8296 / Fax: 81.44.844.8298
 Visit www.macomtech.com for additional data sheets and product information.

M/A-COM Technology Solutions Inc. and its affiliates reserve the right to make changes to the product(s) or information contained herein without notice.